

**Fiber Optic Module** 

# SFP-10G-TS

## 10GBase-T Copper SFP+ Transceiver



#### **Product Features**

- Up to 10Gb/s bi-directional data links
- Hot-pluggable SFP+ footprint
- Fully metallic enclosure for low EMI
- Low power dissipation
- Compact RJ-45 connector assembly
- Access to physical layer IC via 2-wire serial bus
- Supports Links up to 30m using Cat 6a/7 Cable






- RoHS Compliant
- ♦ Operating case temperature: 0°C to 70°C

### **Applications**

✤ 10 Gigabit Ethernet over Cat 6a/7 cable

#### Description

SFP-10G-TS Copper Small Form Pluggable (SFP) transceivers are high performance, cost effective module compliant with the 10G Ethernet and 10GBASE-T standards as specified in IEEE 802.3az, which supporting 10Gbps data- rate up to 30 meters reach over unshielded twisted-pair category 6a/7 cables. The module provides standard serial ID information compliant with SFP+ MSA, which can be accessed with address of A0h via the 2wire serial EEPROM protocol. The physical IC can also be accessed via 2wire serial bus at address A0h.



### **Pin Descriptions**

Pin	Signal Name	Description	Plug Seq.	Notes
1	VEET	Transmitter Ground	1	
2	TX FAULT	Transmitter Fault Indication	3	Not supported
3	TX DISABLE	Transmitter Disable	3	
4	SDA	SDA Serial Data Signal	3	
5	SCL	SCL Serial Clock Signal	3	
6	MOD_ABS	Module Absent. Grounded within the module	3	
7	RS0	Not Connected	3	
8	LOS	Loss of Signal	3	
9	VEER	Receiver ground	1	
10	V <sub>EER</sub>	Receiver ground	1	
11	V <sub>EER</sub>	Receiver ground	1	
12	RD-	Inv. Received Data Out	3	
13	RD+	Received Data Out	3	
14	V <sub>EER</sub>	Receiver ground	1	
15	V <sub>CCR</sub>	Receiver Power Supply	2	
16	V <sub>CCT</sub>	Transmitter Power Supply	2	
17	V <sub>EET</sub>	Transmitter Ground	1	
18	TD+	Transmit Data In	3	
19	TD-	Inv. Transmit Data In	3	
20	VEET	Transmitter Ground	1	

# +3.3V Volt Electrical Power Interface

The SFP-10G-TS has an input voltage range of +3.3V +/- 5%.

Table 1. +	3.3V Volt electric	al power interface
------------	--------------------	--------------------

Parameter	Symbol	Min	Typical	Max	Units	Notes/Conditions
Supply Current	ls		700	750	mA	2.5W max power over full range of voltage and temperature. See caution note below
Input Voltage	Vcc	3.13	3.3	3.47	V	Referenced to GND
Maximum Voltage	Vmax			4	V	
Surge Current	Isurge			30	mA	Hot plug above steady state current. See caution note below





## **General Specifications**

Table 2. General specifications

General							
Parameter	Symbol	Min	Тур	Max	Units	Notes/Conditions	
Data Rate	BR		10.3		Gb/sec	IEEE 802.3 compatible.	
Cable Length	L			30	m	Category 6a/7 UTP. BER <10-12	

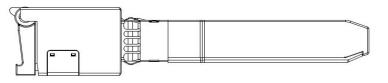
## **Environmental Specifications**

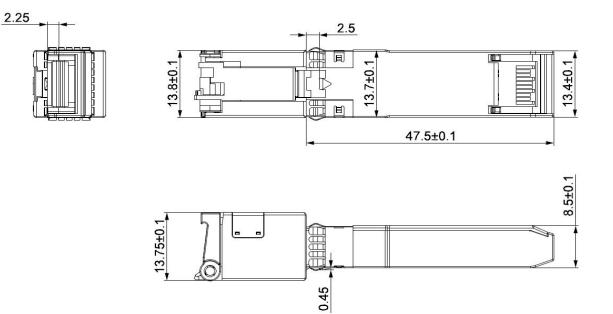
Table 3. Environmental specifications

Environmental Specifications							
Parameter	Symbol	Min	Typical	Мах	Units	Notes/Conditions	
Operating Temperature	Тор	0		70	°C	Case temperature	
Storage Temperature	Tsto	-40		85	°C	Ambient temperature	



# **Mechanical Specifications**





# **Ordering Information**

Part Number	Tx_DIS	Link Indicator on Rx_LOS Pin	Temperature
SFP-10G-TS	Yes	Yes	0~70°C